SYLVANIA GENERAL TELEPHONE & ELECTRONICS

TECHNICAL SERVICE DATA

MODEL: FS40 AIR SUSPENSION SPEAKER

MODEL: FS40



SERVICE PUBLICATIONS DEPARTMENT

Entertainment Products Division · Sylvania Electric Products Inc. · 700 Ellicott Street · Batavia, N.Y.

REMOVAL OF GRILLE ASSEMBLY AND SPEAKERS

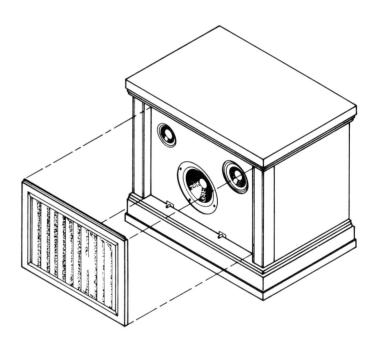
Speaker replacement is accomplished from the FRONT of the cabinet only. Access to the speakers is provided when the front grille assembly is removed.

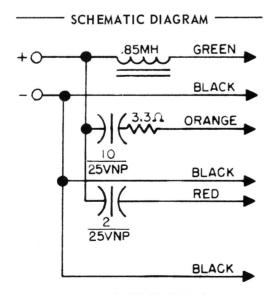
CAUTION - Any attempt to pull the bottom rail of the speaker grille away from the cabinet from the front will damage the curtain.

The grille is held in place by two (2) fasteners at the Lattom and by a groove at the top. Insert a screw driver or other suitable instrument through the 3/4° access hole in the bottom of the cabinet in back of the front rail and force the bottom of the grille assembly forward (away from the front of the cabinet) for grille removal.

Remove screws from speaker and lift from housing. Disconnect leads from speaker. Be sure to observe correct phasing when installing speakers. Original Mortite may be reused for airtight mounting.

Replace grille in original position by locating tongue at top of grille in proper groove in cabinet and then pushing bottom of grille in place.






The FS40 is a furniture style "air suspension" sealed speaker system incorporating a high compliance $10^{\$}$ bass driver, a $6^{\$}$ high compliance closed back midrange and a wide dispersion $3^{\$}$ tweeter.

PERFORMANCE:

Nominal System Impedance	8 onms
Recommended Amplifier Power	40W - IHF
Minimum Power - small room	10W - IHF
- large room	20W - IHF
Frequency Response	$35 - 20$ kHz ± 3 db
	$25 - 25$ kHz ± 6 db
System Resonance	45Hz
Enclosure Volume	4810 cu. in.
Crossover Frequencies - Tweeter	9kHz
- Midrange	1.5kHz

IMPORTANT: Always use genuine Sylvania replacement parts and tubes.

----- REPLACEMENT PARTS LIST ----



DESCRIPTION	SERVICE PART NO.
Cabinet - Catch W/Strike	70-56693-10
Cord - Speaker	73-14921-6
Jack - Phono	73-14854-1
- Flat Washer	73-14854-4
- Mounting Eyelet	70-14635-2
- Nut	73-14854-2
- Solder Lug	73-14854-3
Speaker - 3" PM	12-26878-1
- 6" PM	12-18767-2
- 10" PM	12-22110-1
- Crossover - Capacitor, 2/25VNP	41-14304-2
- Capacitor, 10/25VNP	41-14304-4
- Choke, .85MH	56-14305-2
- Resistor, 3.3 ohm, 5W	36-62454-13

----- SPEAKER COMPLEMENT -----

